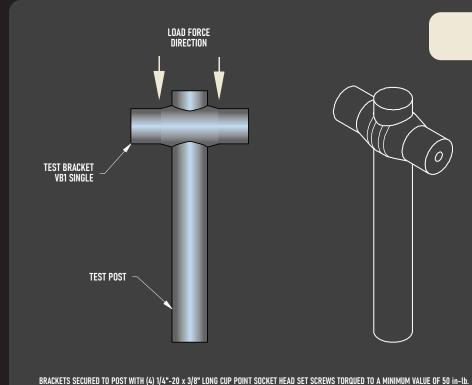
CONNEKT SNEEZEGUARD COMPONENTS



VB1 SINO	GLE
----------	-----

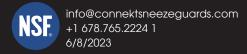
VB1 SINGLE	
SAMPLE ID	LOAD
VB1-1	800 lbs
VB1-2	752 lbs
VB1-3	795 lbs
VB1-4	1092 lbs
+++++++	+++++
AVERAGE	860 lbs

LOAD FORCE DIRECTION TEST BRACKET VB1 DOUBLE TEST BRACKET LINK BAR (2) 0 TEST BRACKET VB1 DOUBLE TEST POST

BRACKETS SECURED TO POST WITH (4) 1/4"-20 x 3/8" LONG CUP POINT SOCKET HEAD SET SCREWS TORQUED TO A MINIMUM VALUE OF 50 in-lb.

ARJ DOORFF

VB1 DOUBLE	
SAMPLE ID	LOAD
VB1-2-1	1666 lbs
VB1-2-2	2098 lbs
+++++++	+++++
AVERAGE	1882 lbs

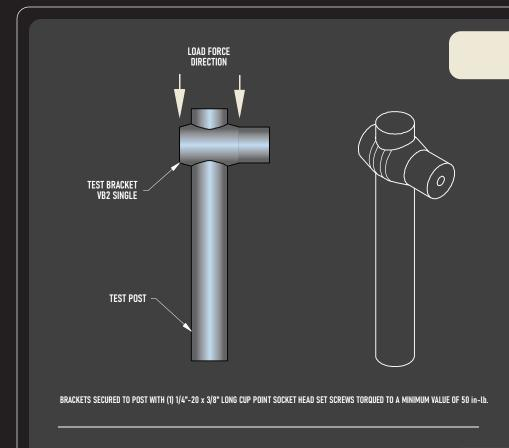




CONNEKT SNEEZEGUARD COMPONENTS

DESTRUCTIVE

VB2 SINGLE

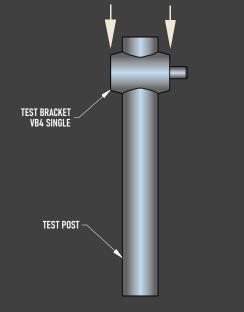


VB1 SINGLE	
SAMPLE ID	LOAD
VB2-1	892 lbs
VB2-2	827 lbs
VB2-3	633 lbs

818 lbs

AVERAGE

VB4 SINGLE





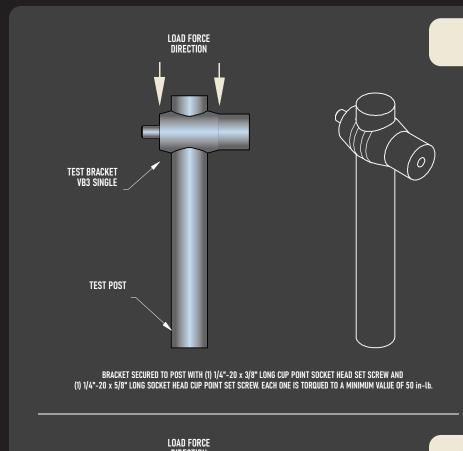
BRACKETS SECURED TO POST WITH (1) 1/4"-20 x 5/8" LONG CUP POINT SOCKET HEAD SET SCREWS TORQUED TO A MINIMUM VALUE OF 50 in-lb.

VB4 SINGLE	
SAMPLE ID	LOAD
VB4-1	932 lbs
VB4-2	843 lbs
VB4-3	704 lbs
VB4-4	1066 lbs
+++++++	+++++
AVERAGE	866 lbs



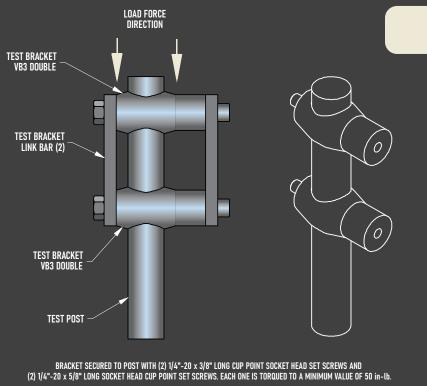
CONNEKT SNEEZEGUARD COMPONENTS

DESTRUCTIVE



VB3 SINGLE

VB3 SINGLE	
SAMPLE ID	LOAD
VB3-1	1422 lbs
VB3-2	1361 lbs
VB3-3	1549 lbs
VB3-4	1768 lbs
+++++++	+++++
AVERAGE	1525 lbs



VB3 DOUBLE

VB3 DOUBLE	
SAMPLE ID	LOAD
VB3-2-1	2972 lbs
VB3-2-2	2434 lbs
+++++++	+++++
AVERAGE	2703 lbs



CONNEKT SNEEZEGUARD COMPONENTS

DESTRUCTIVE

